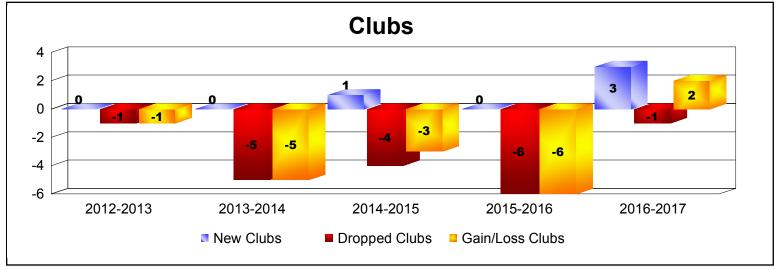
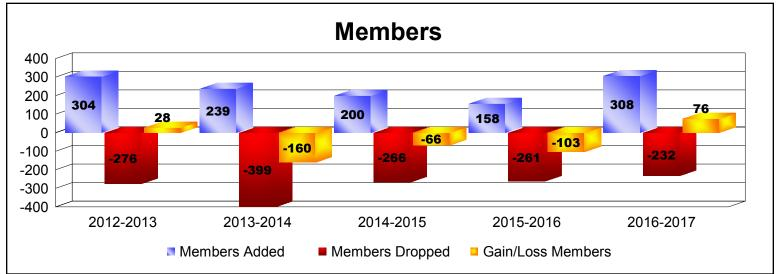
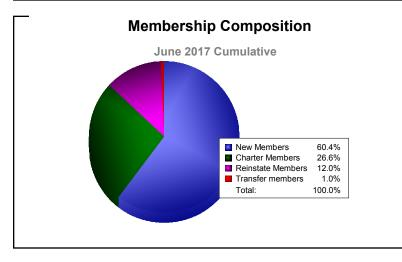
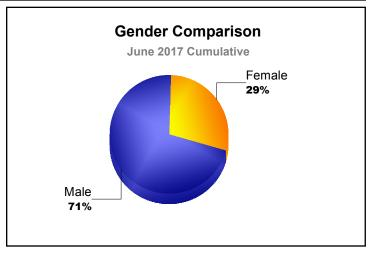
District 2 T1 As of June 2017 Cumulative

Year	New Clubs	Dropped Clubs	Gain/ Loss Clubs	New Members	Charter Members	Reinstate Members	Transfer Members	Total Member Added	Total Members Dropped	Gain/ Loss Members
2012-2013	0	-1	-1	260	0	35	9	304	-276	28
2013-2014	0	-5	-5	177	1	54	7	239	-399	-160
2014-2015	1	-4	-3	158	23	10	9	200	-266	-66
2015-2016	0	-6	-6	127	27	2	2	158	-261	-103
2016-2017	3	-1	2	186	82	37	3	308	-232	76
Average	1	-3	-3	182	27	28	6	242	-287	-45









MBR0065 Page 1 of 1 7/21/2017 12:48:00PM